# 2016 MOST NTA - Labor Caucus Survey Results MOST OSHA 10/30 Program

Current run (last updated Oct 3, 2016 10:09am)





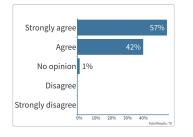


Engagement

79

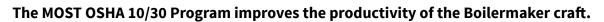
Responses

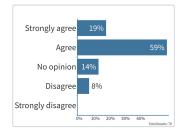
#### The MOST OSHA 10/30 Program improves the safety of the Boilermaker craft.



Polls

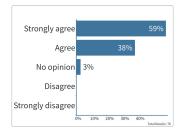
Response options	Count	Percentage
Strongly agree	45	57%
Agree	33	42%
No opinion	1	1%
Disagree	0	0%
Strongly disagree	0	0%





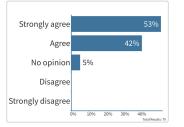
Response options	Count	Percentage	
Strongly agree	15	19%	82%
Agree	47	59%	
No opinion	11	14%	Engagement
Disagree	6	8%	
Strongly disagree	0	0%	79
			Responses

#### The MOST OSHA 10/30 Program enhances the value to the owner.



Response options	Count	Percentage	
Strongly agree	46	59%	81%
Agree	30	38%	
No opinion	2	3%	Engagement
Disagree	0	0%	
Strongly disagree	0	0%	78
			Responses

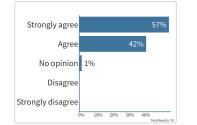
#### The MOST OSHA 10/30 Program enhances the value to the contractor.



Response options	Count	Percentage	
Strongly agree	42	53%	82%
Agree	33	42%	
No opinion	4	5%	Engagement
Disagree	0	0%	
Strongly disagree	0	0%	79
			Responses

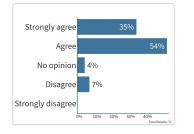


#### The MOST OSHA 10/30 Program enhances the value to the Boilermaker craft. Percentage



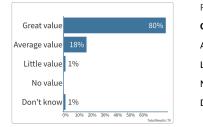
Response options	Count	Percentage	
Strongly agree	43	57%	79%
Agree	32	42%	
No opinion	1	1%	Engagement
Disagree	0	0%	
Strongly disagree	0	0%	76
			Responses

#### The MOST OSHA 10/30 Program meets the safety training needs of the Boilermaker industry.



Response options Strongly agree Agree	Count 25 <b>38</b>	Percentage 35% <b>54%</b>	74%
No opinion	3	4%	Engagement
Disagree	5	7%	
Strongly disagree	0	0%	71 Responses

#### What is the overall value of the MOST OSHA 10/30 Program to the Boilermaker industry?



Response options	Count	Percentage	
Great value	63	80%	82%
Average value	14	18%	
Little value	1	1%	Engagement
No value	0	0%	
Don't know	1	1%	79
			Responses

## **MOST Substance Abuse Program**

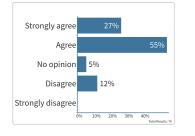
Current run (last updated Oct 3, 2016 10:10am)

7	96
Polls	Participants

Average responses

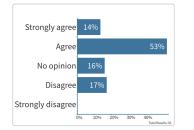


#### The MOST Substance Abuse Program improves the safety of the Boilermaker craft.



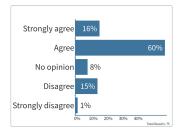
Response options	Count	Percentage	
Strongly agree	20	27%	77%
Agree	41	55%	
No opinion	4	5%	Engagement
Disagree	9	12%	
Strongly disagree	0	0%	74
			Responses

#### The MOST Substance Abuse Program improves the productivity of the Boilermaker craft.



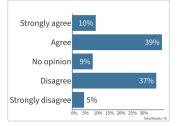
Response options	Count	Percentage	
Strongly agree	11	14%	84%
Agree	43	53%	
No opinion	13	16%	Engagement
Disagree	14	17%	
Strongly disagree	0	0%	<b>81</b> Responses

#### The MOST Substance Abuse Program meets the drug screening needs of the Boilermaker industry.



Response options	Count	Percentage	
Strongly agree	12	16%	78%
Agree	45	60%	
No opinion	6	8%	Engagement
Disagree	11	15%	
Strongly disagree	1	1%	<b>75</b> Responses

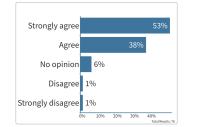
#### Annual drug screening is effective.



Response options	Count	Percentage	
Strongly agree	8	10%	82%
Agree	31	39%	
No opinion	7	9%	Engagement
Disagree	29	37%	
Strongly disagree	4	5%	<b>79</b> Responses

#### MOST Substance Abuse Program

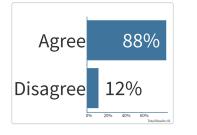
## Random drug screening is effective.



Decision entires	Count	Deveoutere	
Response options	Count	Percentage	
Strongly agree	41	53%	81%
Agree	30	38%	
No opinion	5	6%	Engagement
Disagree	1	1%	
Strongly disagree	1	1%	<b>78</b> Responses

Percentage

#### Random drug screening should be mandatory on all jobsites.

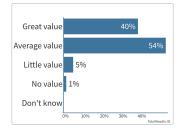


Response options	Count	Percentage	$\sim$
Agree	71	88%	84%
Disagree	10	12%	Engagement



Responses

#### What is the overall value of the MOST Substance Abuse Program to the Boilermaker industry?



Response options	Count	Percentage	
Great value	32	40%	84%
Average value	44	54%	
Little value	4	5%	Engagement
No value	1	1%	
Don't know	0	0%	81
			Responses

## **MOST Common Arc Program**

Current run (last updated Oct 3, 2016 10:11am)





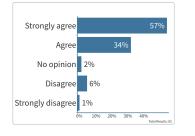




Participants

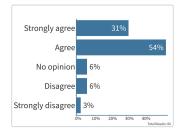
Average responses

#### The MOST Common Arc Program improves the availability of Boilermaker welders.



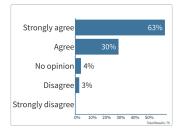
Response options	Count	Percentage	$\sim$
Strongly agree	47	57%	88%
Agree	28	34%	
No opinion	2	2%	Engagement
Disagree	5	6%	
Strongly disagree	1	1%	83 Responses

### The MOST Common Arc Program meets the welding certification needs of the Boilermaker industry.



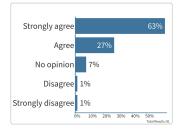
Response options	Count	Percentage	
Strongly agree	25	31%	85%
Agree	43	54%	
No opinion	5	6%	Engagement
Disagree	5	6%	
Strongly disagree	2	3%	80 Responses

#### The MOST Common Arc Program enhances the value to the owner.



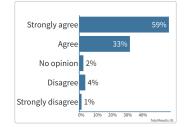
Response options	Count	Percentage	
Strongly agree	50	63%	84%
Agree	24	30%	
No opinion	3	4%	Engagement
Disagree	2	3%	
Strongly disagree	0	0%	79
			Responses

#### The MOST Common Arc Program enhances the value to the contractor.



Response options	Count	Percentage	
Strongly agree	51	63%	86%
Agree	22	27%	
No opinion	6	7%	Engagement
Disagree	1	1%	
Strongly disagree	1	1%	81
			Responses

### The MOST Common Arc Program enhances the value to the Boilermaker welder.



Response options	Count	Percentage	
Strongly agree	48	59%	86%
Agree	27	33%	
No opinion	2	2%	Engagement
Disagree	3	4%	
Strongly disagree	1	1%	81 Responses

#### What is the overall value of the MOST Common Arc Program to the Boilermaker industry?

Great value						76%
Average value	21%	ό				
Little value	1%					
No value						
Don't know	1%					
Ċ	10%	20%	30%	40%	50%	60% Total Results: 7

Response options Great value	Count 58	Percentage <b>76%</b>	81%
Average value	16	21%	
Little value	1	1%	Engagement
No value	0	0%	
Don't know	1	1%	76 Responses

## **MOST Leadership Program**

Current run (last updated Oct 3, 2016 10:11am)



Average responses



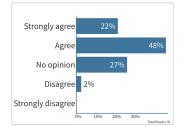
#### The MOST Leadership Program improves the effectiveness of Boilermaker supervisors.

Strongly agree		34%	
Agree			44%
No opinion	20%	b	
Disagree 1	.%		
trongly disagree			
0%6	10%	20% 30%	Total Results: 7

Response options	Count	Percentage	
Strongly agree	27	34%	85%
Agree	35	44%	
No opinion	16	20%	Engagement
Disagree	1	1%	
Strongly disagree	0	0%	79
			Responses

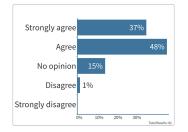
### The MOST Leadership Program meets the front-line supervisor training needs of the Boilermaker

#### industry.



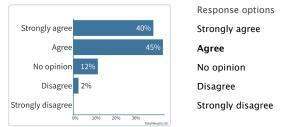
Response options	Count	Percentage	
Strongly agree	18	22%	87%
Agree	39	48%	
No opinion	22	27%	Engagement
Disagree	2	2%	
Strongly disagree	0	0%	81 Responses

#### The MOST Leadership Program enhances the value to the owner.



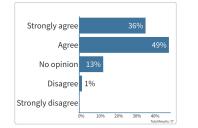
Response options	Count	Percentage	
Strongly agree	30	37%	88%
Agree	39	48%	
No opinion	12	15%	Engagement
Disagree	1	1%	
Strongly disagree	0	0%	82 Responses

### The MOST Leadership Program enhances the value to the contractor.



Response options	Count	Percentage	
Strongly agree	33	40%	88%
Agree	37	45%	
No opinion	10	12%	Engagement
Disagree	2	2%	
Strongly disagree	0	0%	82 Responses

The MOST Leadership Program enhances the value to the Boilermaker craft.



Response options	Count	Percentage
Strongly agree	28	36%
Agree	38	49%
No opinion	10	13%
Disagree	1	1%
Strongly disagree	0	0%



77 Responses

#### What is the overall value of the MOST Leadership Program to the Boilermaker industry?

Great value	47%
verage value	39%
Little value	8%
No value	1%
Don't know	5%
	0% 5% 10% 15% 20% 25% 30% 35% 40% Total Results :

Response options Great value	Count <b>39</b>	Percentage <b>47%</b>	89%
Average value	32	39%	
Little value	7	8%	Engagement
No value	1	1%	
Don't know	4	5%	<b>83</b> Responses

# **MOST Boilermaker Delivery System**

Current run (last updated Oct 3, 2016 10:12am)

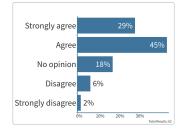




Participants

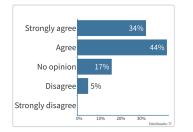
Average responses

#### The MOST Boilermaker Delivery System improves the staffing of Boilermaker jobs.



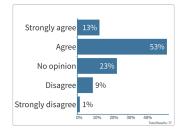
Response options Strongly agree	Count 18	Percentage 29%	65%
Agree	28	45%	
No opinion	11	18%	Engagement
Disagree	4	6%	
Strongly disagree	1	2%	62 Responses

#### The MOST Boilermaker Delivery System improves the retention of Boilermakers on the job.



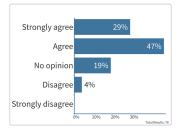
Response options	Count	Percentage	
Strongly agree	26	34%	81%
Agree	34	44%	
No opinion	13	17%	Engagement
Disagree	4	5%	
Strongly disagree	0	0%	77
			Responses

#### The MOST Boilermaker Delivery System meets the staffing needs of the Boilermaker industry.



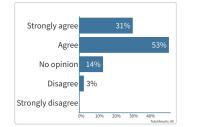
Response options	Count	Percentage	
Strongly agree	10	13%	81%
Agree	41	53%	
No opinion	18	23%	Engagement
Disagree	7	9%	
Strongly disagree	1	1%	77
			Responses

#### The MOST Boilermaker Delivery System enhances the value to the owner.



Response options	Count	Percentage	
Strongly agree	23	29%	82%
Agree	37	47%	
No opinion	15	19%	Engagement
Disagree	3	4%	
Strongly disagree	0	0%	<b>78</b> Responses

## The MOST Boilermaker Delivery System enhances the value to the contractor.



Response options	Count	Percentage
Strongly agree	25	31%
Agree	42	53%
No opinion	11	14%
Disagree	2	3%
Strongly disagree	0	0%



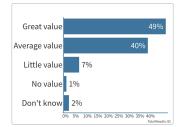
80 Responses

#### The MOST Boilermaker Delivery System enhances the value to the Boilermaker craft.

Strongly agree			27%		
Agree					54%
No opinion	13	%			
Disagree		6%			
Strongly disagree					
	096	10%	20%	30%	40% Total Results: 79

Response options	Count	Percentage	$\sim$
Strongly agree	21	27%	83%
Agree	43	54%	
No opinion	10	13%	Engagement
Disagree	5	6%	
Strongly disagree	0	0%	79
			Responses

#### What is the overall value of the MOST Boilermaker Delivery System to the Boilermaker industry?



Response options	Count	Percentage	
Great value	40	49%	86%
Average value	33	40%	
Little value	6	7%	Engagement
No value	1	1%	
Don't know	2	2%	82
			Responses

# **MOST Boilermaker Code Program**

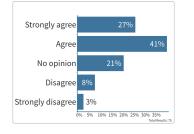
Current run (last updated Oct 3, 2016 10:13am)

10	101	
Polls	Participants	

Average responses

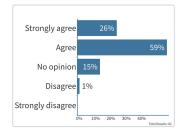


#### The MOST Boilermaker Code Program improves the safety awareness of the Boilermaker craft.



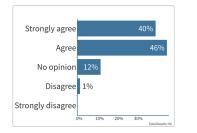
Response options	Count	Percentage	$\frown$
Strongly agree	20	27%	74%
Agree	31	41%	
No opinion	16	21%	Engagement
Disagree	6	8%	
Strongly disagree	2	3%	<b>75</b> Responses

#### The MOST Boilermaker Code Program improves the productivity of the Boilermaker craft.



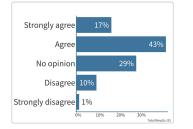
Response options	Count	Percentage	
Strongly agree	21	26%	81%
Agree	48	59%	
No opinion	12	15%	Engagement
Disagree	1	1%	
Strongly disagree	0	0%	82
			Responses

#### The MOST Boilermaker Code Program improves the attitude/behavior of the Boilermaker craft.



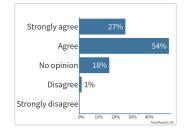
Response options	Count	Percentage	
Strongly agree	34	40%	83%
Agree	39	46%	
No opinion	10	12%	Engagement
Disagree	1	1%	
Strongly disagree	0	0%	84
			Responses

#### The MOST Boilermaker Code Program decreases absenteeism for the Boilermaker craft.



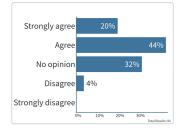
Response options	Count	Percentage	
Strongly agree	14	17%	82%
Agree	36	43%	
No opinion	24	29%	Engagement
Disagree	8	10%	
Strongly disagree	1	1%	83 Responses

### The MOST Boilermaker Code Program improves the respectfulness of the Boilermaker craft.



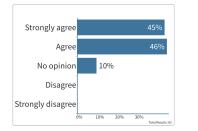
Response options	Count	Percentage	
Strongly agree	23	27%	83%
Agree	45	54%	
No opinion	15	18%	Engagement
Disagree	1	1%	
Strongly disagree	0	0%	84
			Responses

#### The MOST Boilermaker Code Program improves the work opportunities for the Boilermaker craft.



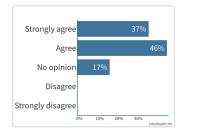
Response options	Count	Percentage	
Strongly agree	17	20%	83%
Agree	37	44%	
No opinion	27	32%	Engagement
Disagree	3	4%	
Strongly disagree	0	0%	84
			Responses

#### The MOST Boilermaker Code Program improves the integrity of the Boilermaker craft.



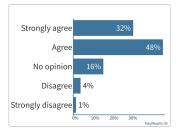
Response options	Count	Percentage	
Strongly agree	37	45%	82%
Agree	38	46%	
No opinion	8	10%	Engagement
Disagree	0	0%	
Strongly disagree	0	0%	83
			Responses

#### The MOST Boilermaker Code Program improves the leadership qualities of the Boilermaker craft.



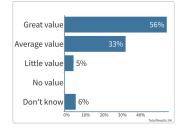
Response options	Count	Percentage	
Strongly agree	31	37%	83%
Agree	39	46%	
No opinion	14	17%	Engagement
Disagree	0	0%	
Strongly disagree	0	0%	84 Responses

#### The MOST Boilermaker Code Program improves the accountability of the Boilermaker craft.



Response options	Count	Percentage	
Strongly agree	26	32%	81%
Agree	39	48%	
No opinion	13	16%	Engagement
Disagree	3	4%	
Strongly disagree	1	1%	82 Responses

### What is the overall value of the MOST Boilermaker Code Program to the Boilermaker industry?




Response options	Count	Percentage	
Great value	47	56%	83%
Average value	28	33%	
Little value	4	5%	Engagement
No value	0	0%	
Don't know	5	6%	84
			Responses

## Please rank in order of importance (top to bottom)

Current run (last updated Oct 3, 2016 10:13am)



#### Please rank in order of importance (top to bottom)



Response options	Rank
Expand work opportunities outside of coal fired power generation	1st
Address skilled labor shortages including welders*	2nd
Ensure proper craft assignments*	3rd
Address Common Arc Program related issues*	4th
Get more owners to attend the NTA Conference	5th
Expand the use of Regional Tripartite Conferences*	6th
Increase owner acceptance of MOST Drug Screening & Common Arc Programs*	7th
Expand the use of Field Leadership & Project Management Programs	8th
Expand the use of Outage Tracking & Manpower Forecasting tools $\!\!\!\!\!\!^*$	9th
Add Human Performance tools to current MOST programs, especially safety training	10th



